

Email: rifen.boats@bigpond.com

Website: www.rifenmarine.com.au

6 Dooley Street North Rockhampton Qld 4701





# 250 HP Fourstroke POA

## **Specifications**

## **Boat Details**

**Price** POA **Boat Brand** Mercury 250 HP Model Length 0.00

2021 Boat Engines and Outboards Year Category

Hull Style **Hull Type** 

Stock Number

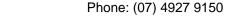
Condition State Queensland New

Suburb NORTH ROCKHAMPTON **Engine Make** 

## Disclaimer

**Power Type** 

Our company offers the details of this vessel in good faith but cannot guarantee or warrant the accuracy of this information nor warrant the condition of the vessel. A buyer should instruct his agents and/or surveyors to investigate such details buyer desires validated. This vessel is offered subject to prior sale, price change or withdrawal without notice.





Email: rifen.boats@bigpond.com Website: www.rifenmarine.com.au

6 Dooley Street North Rockhampton Qld 4701

## **Description**

The new Mercury 250hp FourStroke is precision engineered from skeg to cowl. Packed with advanced technology to improve all aspects of performance and reliability. the Robust 4.6 Litre V-8 engine is designed to minimise weight and maximise fuel economy. Delivering Mercury's best ever FourStroke hole shot, top speed and fuel efficiency. The 250hp FourStroke now comes with a 3+3=6 Year factory warranty.ENGINE DETAILS

Quick-revving double-overhead camshaft design and deep-breathing intake deliver thrilling and satisfying performance. Great for aluminum console, deck, inflatable rigid hull, inshore fishing, offshore fishing, and runabout boats and tritoons.SPECIFICATIONS - 250

HP / kW

• 250 / 186

#### Engine type

• V-8

#### MidSection

Conventional MidSection

#### Displacement (CID/CC)

• 279 CID

#### Displacement (L)

• 4.6L

## Cylinder Configuration

• V-8 [64 degree] with Dual Overhead Cam [DOHC] and 32-valves

#### Full throttle RPM

• 5200-6000

#### Air induction

• Performance-Tuned Long-Runner Intake Manifold

#### Fuel induction system

• Electronic Fuel Injection (EFI) Computer Controlled with Advanced Range Optimization

#### Alternator amp / Watt

• 85-amp (1071 Watt) with Idle Charge

#### Recommended fuel

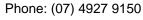
• Unleaded Regular 87 Octane Minimum (R+M/2) or 90 RON 10% Ethanol Maximum

#### Recommended oil

• NMMA Certified FCW SAE 10W-30

#### Disclaimer

Our company offers the details of this vessel in good faith but cannot guarantee or warrant the accuracy of this information nor warrant the condition of the vessel. A buyer should instruct his agents and/or surveyors to investigate such details buyer desires validated. This vessel is offered subject to prior sale, price change or withdrawal without notice.



Email: rifen.boats@bigpond.com

Website: www.rifenmarine.com.au

6 Dooley Street North Rockhampton Qld 4701



## Engine protection operator warning system

• SmartCraft Engine Guardian

## Compatible with SmartCraft digital technology

Yes

## Starting

• Electric Start with SmartStart Protection

#### Controls

• Remote Mechanical or Digital Throttle & Shift (DTS)

#### Steering

- Big Tiller (optional)
- Hydraulic (standard)
- Power (optional)

## Shaft length

- 20" / 508 mm
- 25" / 635 mm
- 30" / 762 mm

#### Gearcase ratio

• 1.75:1

#### Dry weight \*Lightest model available

• 527 lbs / 239 kgs

#### CARB star rating

• 3

## Bore and stroke

• 3.6 in x 3.4 in / 92 mm x 86 mm

## Ignition

• SmartCraft PCM 112 Digital Inductive

## Cooling system

• Water-cooled with thermostat

## Gear shift

• F-N-R

## Gearcase options

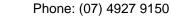
• 5.44"

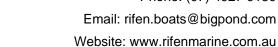
## Trim system

• Power trim and tilt

#### Disclaimer

Our company offers the details of this vessel in good faith but cannot guarantee or warrant the accuracy of this information nor warrant the condition of the vessel. A buyer should instruct his agents and/or surveyors to investigate such details buyer desires validated. This vessel is offered subject to prior sale, price change or withdrawal without notice.









## Exhaust system

Through prop

#### **Counter Rotation**

Available

#### Color

- Cold Fusion White
- Pearl Fusion White
- Phantom Black
- Warm Fusion White

## Lubrication system

• Integrated wet sump

## Oil Capacity

• 7.0 Quarts / 6.6 Liters

#### Maximum Trim Range

• 20° (-6° to 14°)

#### Maximum Tilt Range

• 73° (-6° to 67°)

## **Engine Details**

Displacement 4.6 Horse Power 250

Steering Big Tiller (optional), Hydraulic (standard), Power (optional)

Fuel Capacity

#### Disclaimer